



Universiteit  
Leiden  
The Netherlands

## Topological quantum number and critical exponent from conductance fluctuations at the quantum Hall plateau transition

Fulga, I.C.; Hassler, F.; Akhmerov, A.R.; Beenakker, C.W.J.

### Citation

Fulga, I. C., Hassler, F., Akhmerov, A. R., & Beenakker, C. W. J. (2011). Topological quantum number and critical exponent from conductance fluctuations at the quantum Hall plateau transition. *Physical Review B*, 84, 245447. doi:10.1103/PhysRevB.84.245447

Version: Not Applicable (or Unknown)

License: [Leiden University Non-exclusive license](#)

Downloaded from: <https://hdl.handle.net/1887/58497>

**Note:** To cite this publication please use the final published version (if applicable).

# Topological quantum number and critical exponent from conductance fluctuations at the quantum Hall plateau transition

I. C. Fulga, F. Hassler, A. R. Akhmerov, and C. W. J. Beenakker

*Instituut-Lorentz, Universiteit Leiden, P.O. Box 9506, NL-2300 RA Leiden, The Netherlands*

(Received 19 October 2011; revised manuscript received 14 December 2011; published 27 December 2011)

The conductance of a two-dimensional electron gas at the transition from one quantum Hall plateau to the next has sample-specific fluctuations as a function of magnetic field and Fermi energy. Here we identify a universal feature of these mesoscopic fluctuations in a Corbino geometry: The amplitude of the magnetoconductance oscillations has an  $e^2/h$  resonance in the transition region, signaling a change in the topological quantum number of the insulating bulk. This resonance provides a *signed* scaling variable for the critical exponent of the phase transition (distinct from existing positive definite scaling variables).

DOI: [10.1103/PhysRevB.84.245447](https://doi.org/10.1103/PhysRevB.84.245447)

PACS number(s): 73.43.Nq, 73.23.-b, 73.40.Kp, 73.43.Qt

## I. INTRODUCTION

A two-dimensional electron gas in a strong perpendicular magnetic field has an insulating bulk and a conducting edge. While the conductance  $G_{\text{edge}}$  for transport along the edge is quantized in units of  $e^2/h$ , the conductance  $G_{\text{bulk}}$  for transport between opposite edges is strongly suppressed. This is the regime of the (integer) quantum Hall effect.<sup>1</sup> Upon variation of magnetic field or Fermi energy, a transition occurs in which  $G_{\text{edge}}$  varies from one quantized plateau to the next, accompanied by a peak in  $G_{\text{bulk}}$ .

The quantum Hall plateau transition is not smooth, but exhibits fluctuations reminiscent of the universal conductance fluctuations in metals.<sup>2-8</sup> In small samples the fluctuations take the form of sharp peaks, due to resonant scattering between opposite edges mediated by quasibound states in the bulk.<sup>9</sup> In larger samples the intermediate states form a percolating network at the plateau transition, resulting in a smooth peak in  $G_{\text{bulk}}$  with rapid fluctuations superimposed.<sup>10</sup>

The conductance fluctuations are typically analyzed in a context that emphasises their random, sample-specific nature.<sup>7</sup> Here we wish to point out one feature of these fluctuations that has a sample-independent *topological* origin.

The quantum Hall plateau transition is a topological phase transition, because a topological quantum number  $\mathcal{Q}$  changes from one plateau to the next.<sup>11</sup> We show that a change in  $\mathcal{Q}$  is associated with a resonance in the amplitude  $\Delta G$  of the magnetoconductance oscillations in a ring (Corbino) geometry. Each unit increment of  $\mathcal{Q}$  corresponds to a resonant amplitude  $\Delta G = e^2/h$  (times spin degeneracies). Our analysis relies on a scattering formula for the topological quantum number, which relates  $\mathcal{Q}$  to the winding number of the determinant of the reflection matrix.<sup>12,13</sup>

The analytical considerations in Sec. II are supported by numerical calculations in Sec. III. These show, in particular, that the plateau transition in a disordered system is reentrant: There are multiple increments of  $\mathcal{Q}$ , alternatingly  $+1$  and  $-1$ , each associated with an  $e^2/h$  resonance in  $\Delta G$ . We conclude in Sec. IV by showing that the critical exponent of the phase transition can be extracted from the sample-size dependence of the width of the resonance, in a way that preserves information on which side of the phase transition one is located. The appendices contain details of the numerical calculations.

## II. TOPOLOGICAL QUANTUM NUMBER AND CONDUCTANCE RESONANCE

To isolate  $G_{\text{bulk}}$  from  $G_{\text{edge}}$  we consider a Corbino geometry (see Fig. 1) consisting of a ring-shaped two-dimensional electron gas (2DEG) connected to an electrode at the inner and outer perimeters. The two-terminal conductance  $G = G_{\text{bulk}}$  is then fully due to the current  $I$  through the bulk, without contributions from the currents circulating along the edges.

We assume that the outer electrode, at a voltage  $V$  relative to the inner electrode, is connected via an  $N$ -mode lead to the 2DEG. (For simplicity we do not include spin as a separate degree of freedom.) The reflection amplitudes  $r_{mn}$  from mode  $n$  to mode  $m$  are contained in the  $N \times N$  reflection matrix  $r$ . The conductance  $G = I/V$  (in units of the conductance quantum  $G_0 = e^2/h$ ) follows from

$$G = G_0 \text{Tr}(\mathbb{1} - rr^\dagger) = G_0 \sum_n (1 - R_n), \quad (1)$$

with  $\mathbb{1}$  the  $N \times N$  unit matrix. The reflection eigenvalues  $R_n \in [0, 1]$  are eigenvalues of the Hermitian matrix product  $rr^\dagger$ . Away from the plateau transition all  $R_n$ 's are close to unity and  $G \ll e^2/h$ .

The topological quantum number  $\mathcal{Q} \in \mathbb{Z}$  of the quantum Hall effect in a translationally invariant system is the Chern number of the bands below the Fermi level.<sup>11</sup> An alternative formulation,<sup>12,13</sup> applicable also to a finite disordered system, obtains  $\mathcal{Q}$  as the winding number of the determinant of the reflection matrix,

$$\mathcal{Q} = \frac{1}{2\pi i} \int_0^{2\pi} d\phi \frac{d}{d\phi} \ln \det r(\phi), \quad (2)$$

where  $\Phi \equiv \phi \times \hbar/e$  is the magnetic flux enclosed by the inner perimeter of the ring. To define the winding number one needs to vary  $\phi$  at constant magnetic field in the 2DEG, so that  $r(\phi)$  is  $2\pi$  periodic. The conductance (1) then oscillates periodically as a function of  $\phi$ , with amplitude  $\Delta G$ . (We will examine in the next section to what extent this applies to the realistic situation of a uniform magnetic field.)

If the  $\phi$  dependence of  $r$  is continued analytically to arbitrary complex  $z = e^{i\phi}$ , the winding number,

$$\mathcal{Q} = n_{\text{zero}} - n_{\text{pole}}, \quad (3)$$

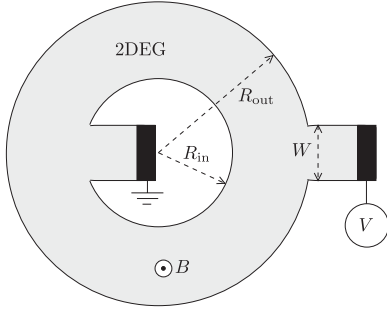


FIG. 1. Corbino geometry consisting of a ring-shaped two-dimensional electron gas (2DEG, gray) in a perpendicular magnetic field  $B$ . A pair of electrodes (black), at a voltage difference  $V$ , is attached to the inner and outer edges of the ring.

equals the difference of the number of zeros and poles of  $\det r$  inside the unit circle  $|z| = 1$ . A pole may annihilate a zero, but the difference  $n_{\text{zero}} - n_{\text{pole}}$  can only change when a pole or zero crosses the unit circle. Unitarity of the scattering matrix requires  $|\det r(\phi)| \leq 1$  for real  $\phi$ , so poles cannot cross the unit circle. A topological phase transition, corresponding to a change in  $Q$ , is therefore signaled by a zero of  $\det r$  crossing the unit circle<sup>13</sup> (see Fig. 2).

We conclude that at the transition point  $\det r(\phi) = 0$  for some real value of  $\phi$ , which implies that (at least) one of the  $R_n$ 's vanishes. If the zeros are well separated, and all other  $R_n$ 's remain close to unity, the conductance oscillation amplitude  $\Delta G$  would thus show a peak of  $e^2/h$  whenever  $Q$  changes by  $\pm 1$ . This transport signature of a topological phase transition is the analog for a two-dimensional (2D) system of the one-dimensional (1D) signature of Ref. 14.

### III. NUMERICAL SIMULATIONS IN A DISORDERED SYSTEM

We have searched for the predicted conductance resonances in a numerical simulation. The Corbino disk is discretized

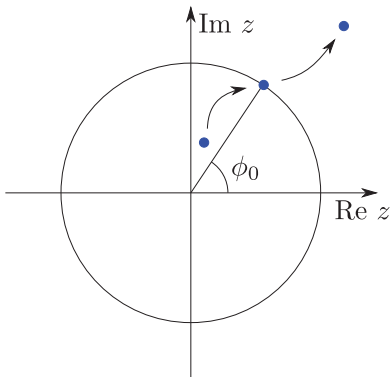


FIG. 2. (Color online) Example of a path taken in the complex plane  $z = e^{i\phi}$  by a zero (blue dot) of  $\det r$ , as the system is driven through a phase transition in which  $Q \rightarrow Q - 1$ . At the transition, the zero crosses the unit circle and a reflection eigenvalue vanishes for some flux  $\phi_0$ . The speed at which the zero crosses the unit circle determines the critical exponent of the quantum Hall phase transition (see Sec. IV).

on a square lattice (lattice constant  $a$ , nearest-neighbor hopping energy  $t$ ). Electrostatic disorder is introduced as an uncorrelated random on-site potential, drawn uniformly from the interval  $(-\epsilon_0, \epsilon_0)$ . A uniform perpendicular magnetic field  $B$  is introduced by the Peierls substitution, with  $f = Ba^2e/h$  the flux through a unit cell in units of the flux quantum.

Referring to Fig. 1 we take parameters  $R_{\text{out}} = 200a$ ,  $R_{\text{in}} = 150a$ ,  $W = 60a$ . For  $f = 0.005$  we have a magnetic length  $l_m = (\hbar/eB)^{1/2} = 5.6a$ , sufficiently small that the edge states at opposite edges do not overlap. These parameter values are representative for a  $\mu\text{m}$ -size GaAs Corbino disk in a field of 5 T. The disorder strength was fixed at  $\epsilon_0 = 0.2t$ .

We calculate the reflection matrix  $r$  at energy  $\mu$  as a function of the flux  $f$  using the recursive Green function technique. This gives the conductance  $G$  via Eq. (1). The topological quantum number  $Q$  is calculated from Eq. (3), by locating the zeros and poles of  $\det r$  in the complex flux plane using the method of Ref. 13. (We summarize this method in Appendix A.) Results are shown in Fig. 3. Since we are interested in mesoscopic, sample-specific effects, this is data for a single disorder realization, without ensemble averaging.

The left panels show that we can access regions with a different topological quantum number by varying flux and Fermi energy. This represents a wide sweep in parameter space, with plateau regions of constant  $Q = 1, 2, 3, 4, 5$  separated by transition regions of fluctuating  $Q$ . The conductance  $G$ , which in the Corbino geometry is the bulk conductance, vanishes on the plateau regions and fluctuates in the transition regions.

The right panels zoom in on the  $Q = 0$  to 1 transition. The conductance oscillations as a function of the flux are only approximately periodic, because the magnetic field changes uniformly (and not just inside the inner perimeter of the ring). Still, a dominant periodicity  $\Delta f = 1.1 \times 10^5$  can be extracted, corresponding to an  $h/e$  flux through a disk of radius  $R_{\text{eff}} \approx 170a$ , about halfway between the inner and outer radii of the ring. (For a  $\mu\text{m}$ -size Corbino disk this would correspond to a field scale of  $\Delta B \approx 10 \text{ mT}$ .)

To search for the predicted signature of the topological phase transition, we calculate the amplitude  $\Delta G = G_{\text{max}} - G_{\text{min}}$  of the conductance oscillations over one period ( $f, f + \Delta f$ ). This amplitude is plotted in Fig. 4 as a function of Fermi energy, for different fluxes  $f$ . The  $Q = 0 \rightarrow 1$  transition should give at least one  $e^2/h$  peak value of  $\Delta G$ , which is indeed what is observed. For the larger field values there is only a single  $e^2/h$  peak, while for the lower field values three peaks develop, consistent with the  $Q = 0 \rightarrow 1 \rightarrow 0 \rightarrow 1$  reentrant transition seen in Fig. 3 (upper right panel, dashed line).

### IV. DISCUSSION AND RELATION TO THE CRITICAL EXPONENT

We have shown that the sample-specific conductance fluctuations at the quantum Hall plateau transition contain a universal feature of a topological origin: The magnetoconductance oscillations in a Corbino disk geometry have an  $e^2/h$  resonant amplitude whenever the topological quantum number  $Q$  is incremented by  $\pm 1$ . The strict  $h/e$  flux periodicity of the magnetoconductance is broken in a realistic setting by the penetration of the flux through the conducting region, but we

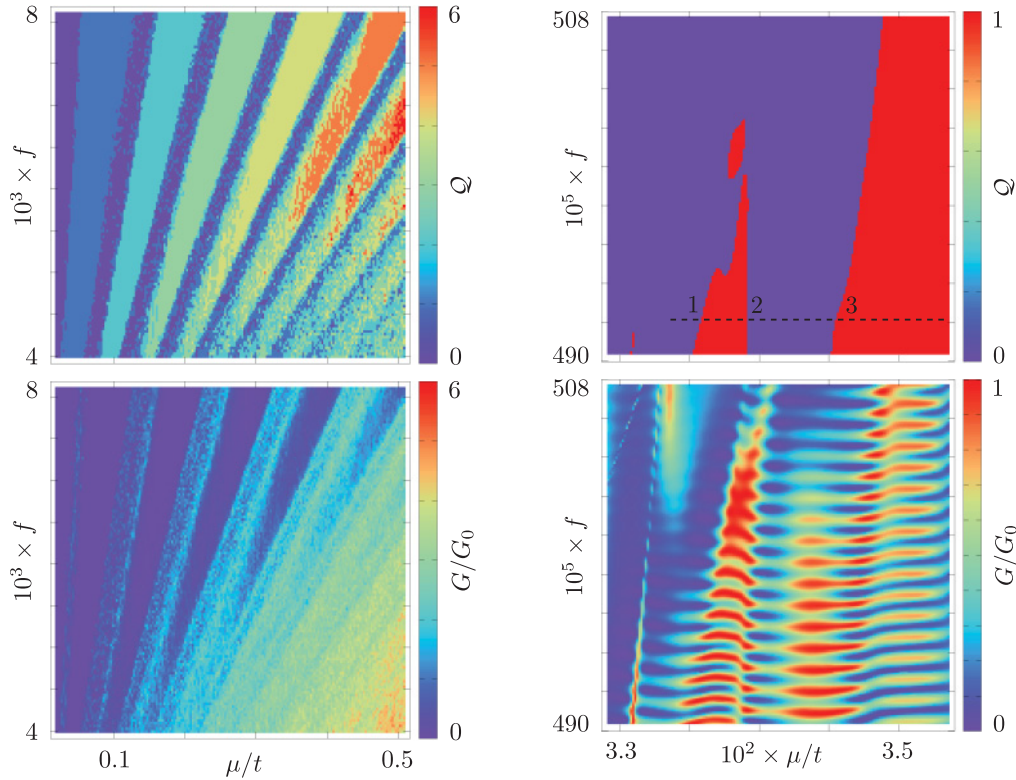


FIG. 3. (Color online) Topological quantum number (top panels) and conductance (bottom panels) of a disordered 2DEG in the Corbino disk geometry. The left panels give a broad range of flux  $f$  and Fermi energy  $\mu$ , while the right panels show a close-up of the  $Q = 0 \rightarrow 1$  transition. (Note the different color scales for the left and right panels.) The horizontal dashed line indicates the three reentrant phase transitions (see Fig. 7).

have shown by numerical simulations that the resonances are still clearly observable.

The theory presented here may motivate an experimental search for the reentrant phase transition that we observed in our simulations. Existing experiments<sup>7</sup> in a GaAs Corbino disk show a maximal amplitude of about  $0.1 e^2/h$  in the  $Q = 1 \rightarrow 2$  plateau transition, an order of magnitude below the predicted value. This may partly be due to limited phase coherence, and partly to the self-averaging effect of overlapping resonances. In the experimental geometry the entire inner and outer perimeters of the Corbino disk are contacted to current source and drain, while our geometry (Fig. 1) has two narrow contacts—which helps to isolate the resonances and make them more easily observable.

From a theoretical perspective, the evolution of zeros of the reflection matrix determinant (see Figs. 2 and 7) provides a new way to analyze the plateau transition in a disordered mesoscopic system. In particular, the critical exponent  $\nu$  of the quantum Hall phase transition can be extracted from the speed at which a zero  $z_0$  of  $\det r(z)$  crosses the unit circle in the complex flux plane,

$$\lim_{L \rightarrow \infty} \frac{W}{L} \ln |z_0| = \text{const} \times (\mu - \mu_c) W^{1/\nu} + \mathcal{O}(\mu - \mu_c)^2. \quad (4)$$

Here  $\mu_c$  is the value of the Fermi energy  $\mu$  at the phase transition, where  $z_0 = e^{i\phi}$  for some real flux  $\phi$ . The Corbino disk has an inner perimeter of radius  $L$  and outer perimeter of radius  $L + W$ , with the limit  $L \rightarrow \infty$  taken at constant  $W$ .

We note the following conceptual difference with the usual MacKinnon-Kramer scaling.<sup>15,16</sup> The MacKinnon-Kramer scaling variable is a Lyapunov exponent, which is a nonnegative quantity. Our scaling variable  $\ln |z_0|$  changes sign at the phase transition, so it contains information on which side of the transition one is located.

In Appendix B we present a calculation of the critical exponent along these lines. It remains to be seen whether this alternative numerical method has advantages over the conventional method based on MacKinnon-Kramer scaling. It is also still an open question whether the evolution of the zeros of  $\det r$  is more accessible to analytical methods than the evolution of Lyapunov exponents.

## ACKNOWLEDGMENTS

The numerical calculations were performed using the KWANT package developed by A. R. Akhmerov, C. W. Groth, X. Waintal, and M. Wimmer. Our research was supported by the Dutch Science Foundation NWO/FOM and by an ERC Advanced Investigator Grant.

## APPENDIX A: CALCULATION OF THE TOPOLOGICAL QUANTUM NUMBER

We summarize the method used to calculate the topological quantum number  $Q$  of the Corbino disk, following Ref. 13. We insert a flux tube  $\Phi = \phi \hbar/e$  at the center, without changing

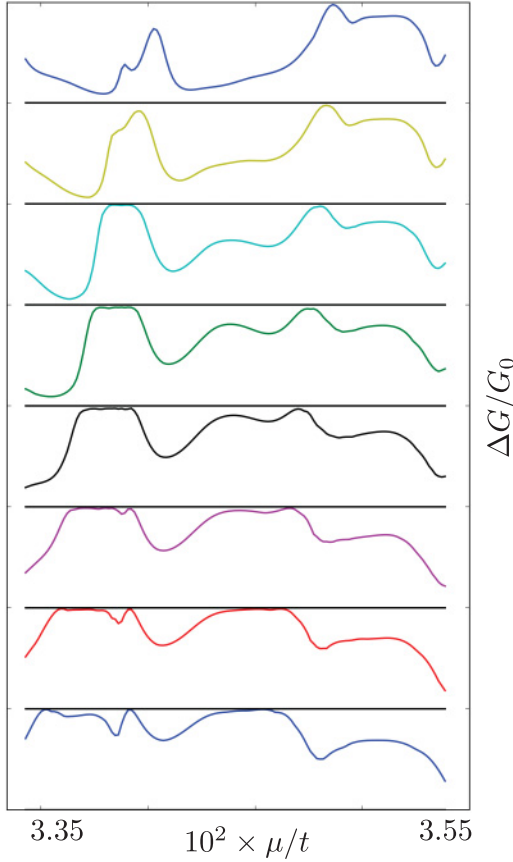


FIG. 4. (Color online) Dependence of the amplitude of the magnetoconductance oscillations on the Fermi energy for different magnetic fields. The  $n$ th trace from the bottom shows the  $\mu$  dependence of  $\Delta G = G_{\max} - G_{\min}$  in the flux interval  $(f_n, f_n + \Delta f)$ , with  $f_n = 490 \times 10^{-5} + 2(n-1)\Delta f$  and  $\Delta f = 1.1 \times 10^5$ . Successive traces are displaced vertically, with the  $G_0 = e^2/h$  peak value indicated by a horizontal black line.

the magnetic field in the 2DEG, and obtain  $\mathcal{Q}$  as the winding number of  $\det r$ . The integration (2) over  $\phi$  can be avoided by going to the complex  $z = e^{i\phi}$  plane and counting the number of zeros and poles of  $\det r$  in the unit circle. The difference  $n_{\text{zero}} - n_{\text{pole}}$  then directly gives  $\mathcal{Q}$ .

### 1. Analytic continuation to complex flux

To perform the analytic continuation to complex flux we cut the disk as indicated in Fig. 5. We attach virtual leads (see Fig. 6) at the two sides of the cut and construct the four-terminal unitary scattering matrix,

$$S = \begin{pmatrix} r_{\alpha\alpha} & t_{\alpha\beta} & t_{\alpha\gamma} & t_{\alpha\delta} \\ t_{\beta\alpha} & r_{\beta\beta} & t_{\beta\gamma} & t_{\beta\delta} \\ t_{\gamma\alpha} & t_{\gamma\beta} & r_{\gamma\gamma} & t_{\gamma\delta} \\ t_{\delta\alpha} & t_{\delta\beta} & t_{\delta\gamma} & r_{\delta\delta} \end{pmatrix}. \quad (\text{A1})$$

We choose a gauge such that the entire phase increment  $\phi$  from the flux tube is accumulated at the cut, between terminals  $\gamma$  and  $\delta$ . The reflection matrix  $r$  of the original

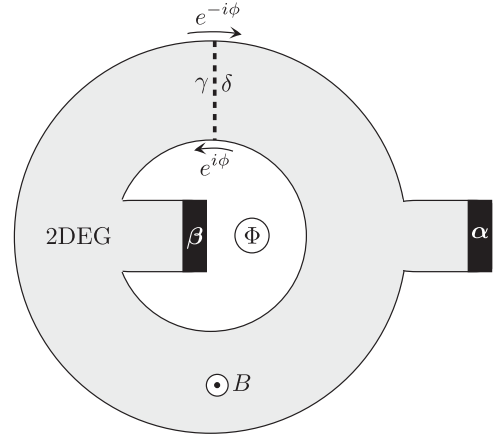


FIG. 5. Corbino disk in a uniform magnetic field  $B$ , containing additionally a flux tube  $\Phi$  inside the inner perimeter. We choose a gauge such that the phase increment  $\phi = e\Phi/\hbar$  due to the flux tube is accumulated upon crossing a cut indicated by the dashed line. Virtual leads  $\gamma, \delta$  are attached at the two sides of the cut. Together with the two physical leads  $\alpha, \beta$  they define the four-terminal scattering matrix (A1). The reflection matrix  $r$  of the original two-terminal system is obtained from Eq. (A2), in a formulation which can be analytically continued to arbitrary complex  $z = e^{i\phi}$ .

two-terminal system (from terminal  $\alpha$  back to  $\alpha$ ) is then obtained from

$$r = r_{\alpha\alpha} - (t_{\alpha\gamma} \ t_{\alpha\delta}) \begin{pmatrix} r_{\gamma\gamma} & t_{\gamma\delta} - z \\ t_{\delta\gamma} - 1/z & r_{\delta\delta} \end{pmatrix}^{-1} \begin{pmatrix} t_{\gamma\alpha} \\ t_{\delta\alpha} \end{pmatrix}. \quad (\text{A2})$$

This expression is in a form suitable for analytic continuation to arbitrary complex  $z = e^{i\phi}$ .

### 2. Evolution of zeros and poles of $\det r$

The determinant of the reflection matrix (A2) is computed as a function of the complex variable  $z$  by means of the relation,

$$\det(D - CA^{-1}B) = \det \begin{pmatrix} A & B \\ C & D \end{pmatrix} [\det A]^{-1}. \quad (\text{A3})$$

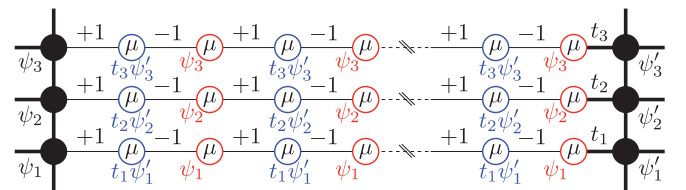


FIG. 6. (Color online) Construction of a virtual lead, connecting two sides of a tight-binding lattice. The virtual lead consists of parallel 1D chains with on-site energy  $\mu$  and hopping amplitudes alternating between  $+1$  and  $-1$ . The tight-binding equations enforce that every other site in the chain (colored red or blue) has the same wave amplitude at energy  $\mu$ . The wave amplitudes  $\psi_n, \psi'_n$  at the left and right end of the  $n$ th chain are therefore unaffected by the insertion of the virtual lead. We use this device in Fig. 5 to convert a two-terminal geometry into a four-terminal geometry, by cutting the lead at the center and connecting the ends to terminals  $\gamma, \delta$ .



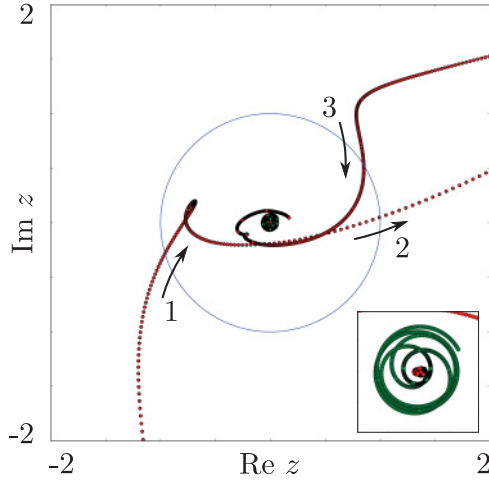


FIG. 7. (Color online) Positions of the zeros (red) and poles (green, clustered near the origin; see inset) of  $\det r$ , along the path indicated by the dashed line in Fig. 3. Arrows point in the direction of increasing Fermi energy. The numbers 1, 2, 3 indicate the three phase transitions in which the topological quantum number  $Q$  changes first from 0 to 1, then from 1 back to 0, and once again from 0 to 1.

This results in the expression,

$$\det r = \det \begin{pmatrix} r_{\gamma\gamma} & t_{\gamma\delta} - z & t_{\gamma\alpha} \\ t_{\delta\gamma} - 1/z & r_{\delta\delta} & t_{\delta\alpha} \\ t_{\alpha\gamma} & t_{\alpha\delta} & r_{\alpha\alpha} \end{pmatrix} \times \left[ \det \begin{pmatrix} r_{\gamma\gamma} & t_{\gamma\delta} - z \\ t_{\delta\gamma} - 1/z & r_{\delta\delta} \end{pmatrix} \right]^{-1}. \quad (\text{A4})$$

The zeros and poles of  $\det r$  are therefore those values of  $z$  for which, respectively, the determinant in the numerator or denominator of Eq. (A4) vanishes. By equating each of these determinants to zero we obtain two generalized eigenvalue problems, with the zeros given by

$$\begin{pmatrix} r_{\gamma\gamma} & t_{\gamma\delta} & t_{\gamma\alpha} \\ -1 & 0 & 0 \\ t_{\alpha\gamma} & t_{\alpha\delta} & r_{\alpha\alpha} \end{pmatrix} \begin{pmatrix} \psi_1 \\ \psi_2 \\ \psi_3 \end{pmatrix} = -z \begin{pmatrix} 0 & -1 & 0 \\ t_{\delta\gamma} & r_{\delta\delta} & t_{\delta\alpha} \\ 0 & 0 & 0 \end{pmatrix} \begin{pmatrix} \psi_1 \\ \psi_2 \\ \psi_3 \end{pmatrix}, \quad (\text{A5})$$

and the poles by

$$\begin{pmatrix} r_{\gamma\gamma} & t_{\gamma\delta} \\ -1 & 0 \end{pmatrix} \begin{pmatrix} \psi_1 \\ \psi_2 \end{pmatrix} = z \begin{pmatrix} 0 & 1 \\ -t_{\delta\gamma} & -r_{\delta\delta} \end{pmatrix} \begin{pmatrix} \psi_1 \\ \psi_2 \end{pmatrix}. \quad (\text{A6})$$

The numerical solution of generalized eigenvalue problems is quick and accurate. As an example, we show in Fig. 7 the motion of the zeros and poles along the reentrant phase transition of Fig. 3.

## APPENDIX B: CALCULATION OF THE CRITICAL EXPONENT

In Sec. IV we outlined how the critical exponent of the quantum Hall phase transition can be extracted from the speed at which a zero  $z_0$  of  $\det r(z)$  crosses the unit circle in the complex  $z = e^{i\phi}$  plane. Here we demonstrate that this

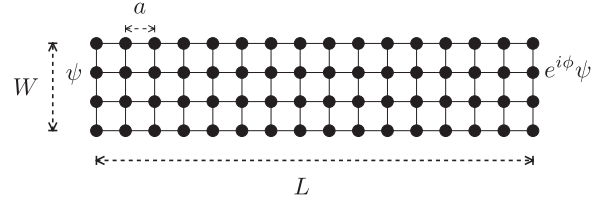


FIG. 8. Geometry of the network model used to calculate the critical exponent. This rolled-up strip is topologically equivalent to the Corbino geometry used in the main text.

approach produces results consistent with earlier calculations based on the scaling of Lyapunov exponents.<sup>16</sup>

To make contact with those earlier calculations, we use the same Chalker-Coddington network model<sup>17,18</sup> (rather than the tight-binding model used in the main text). The parameter that controls the plateau transition in the network model is the mixing angle  $\alpha$  of the scattering phase shifts at the nodes of the network. The transition is at  $\alpha_c = \pi/4$ . Disorder is introduced by means of random, uncorrelated phase shifts on the links between nodes, sampled uniformly from  $[0, 2\pi)$ .

The network has a strip geometry, of longitudinal dimension  $L$  and transverse dimension  $W$  (see Fig. 8). The longitudinal dimension has twisted boundary conditions,  $\psi \mapsto e^{i\phi}\psi$  upon translation over  $L$ . The transverse dimension is connected to a source and drain reservoir. This geometry is equivalent to a Corbino disk, enclosing a flux  $\Phi = \phi\hbar/e$  and with source and drain contacts extending along the entire inner and outer perimeter.

Taking the self-averaging limit  $L \rightarrow \infty$  of Eq. (4) is impractical, but sufficient convergence is reached for an aspect ratio  $L/W = 5$  and an average of  $\ln |z_0|$  over 1000 disorder realizations. Results for the  $W$  and  $\alpha$  dependence of the scaling parameter  $\Lambda = (W/L)\langle \ln |z_0| \rangle$  are shown in Fig. 9.

We extract the critical exponent  $\nu$  using the procedure of Ref. 16, by fitting the data to the scaling law,

$$\Lambda(W, \alpha) = \sum_{p=1}^n c_p W^{p/\nu} \left[ \sum_{q=1}^{n'} c'_q (\alpha - \alpha_c)^q \right]^p. \quad (\text{B1})$$

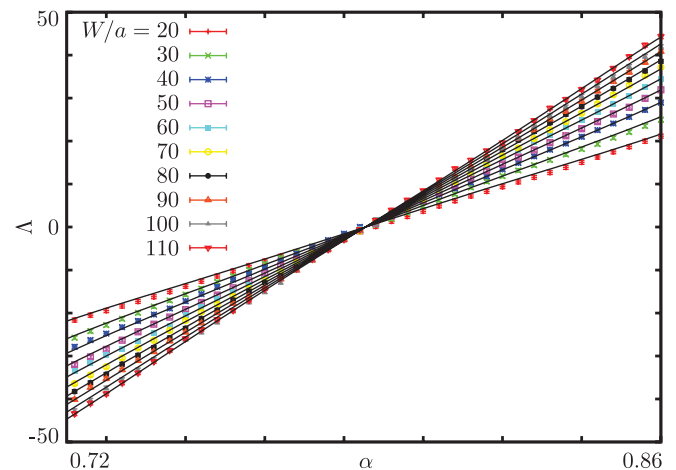


FIG. 9. (Color online) Scaling variable as obtained numerically (data points) and as fitted to Eq. (B1) (black lines). Not all calculated data points are included, to avoid clutter.

We have checked that corrections to scaling are insignificant in our parameter range. The symmetry of the network model (a time-reversal operation followed by translation over half a unit cell) implies that only odd powers of  $\alpha - \alpha_c$  appear in

the series expansion ( $c_p = c'_p = 0$  for  $p$  even). We truncated the expansions such as to keep terms of order  $(\alpha - \alpha_c)^5$  and lower. The result  $\nu = 2.56 \pm 0.03$  is consistent with the value  $\nu = 2.59$  obtained in Ref. 16.

<sup>1</sup>in *The Quantum Hall Effect*, edited by R. E. Prange, and S. M. Girvin (Springer, New York, 1986).

<sup>2</sup>J. A. Simmons, S. W. Hwang, D. C. Tsui, H. P. Wei, L. W. Engel, and M. Shayegan, *Phys. Rev. B* **44**, 12933 (1991).

<sup>3</sup>P. C. Main, A. K. Geim, H. A. Carmona, C. V. Brown, T. J. Foster, R. Taboryski, and P. E. Lindelof, *Phys. Rev. B* **50**, 4450 (1994).

<sup>4</sup>A. A. Bykov, Z. D. Kvon, E. B. Ol'shanetskii, L. V. Litvin, and S. P. Moshchenko, *Phys. Rev. B* **54**, 4464 (1996).

<sup>5</sup>D. H. Cobden and E. Kogan, *Phys. Rev. B* **54**, R17316 (1996).

<sup>6</sup>T. Machida, S. Ishizuka, S. Komiyama, K. Muraki, and Y. Hirayama, *Phys. Rev. B* **63**, 045318 (2001).

<sup>7</sup>F. Hohls, U. Zeitler, and R. J. Haug, *Phys. Rev. B* **66**, 073304 (2002).

<sup>8</sup>E. Peled, D. Shahar, Y. Chen, E. Diez, D. L. Sivco, and A. Y. Cho, *Phys. Rev. Lett.* **91**, 236802 (2003).

<sup>9</sup>J. K. Jain and S. A. Kivelson, *Phys. Rev. Lett.* **60**, 1542 (1988).

<sup>10</sup>N. R. Cooper, B. I. Halperin, C.-K. Hu, and I. M. Ruzin, *Phys. Rev. B* **55**, 4551 (1997).

<sup>11</sup>D. J. Thouless, M. Kohmoto, M. P. Nightingale, and M. den Nijs, *Phys. Rev. Lett.* **49**, 405 (1982).

<sup>12</sup>G. Bräunlich, G. M. Graf, and G. Ortelli, *Commun. Math. Phys.* **295**, 1 (2010).

<sup>13</sup>I. C. Fulga, F. Hassler, and A. R. Akhmerov, e-print [arXiv:1106.6351](https://arxiv.org/abs/1106.6351) (to be published).

<sup>14</sup>A. R. Akhmerov, J. P. Dahlhaus, F. Hassler, M. Wimmer, and C. W. J. Beenakker, *Phys. Rev. Lett.* **106**, 057001 (2011).

<sup>15</sup>A. MacKinnon and B. Kramer, *Phys. Rev. Lett.* **47**, 1546 (1981).

<sup>16</sup>K. Slevin and T. Ohtsuki, *Phys. Rev. B* **80**, 041304 (2009).

<sup>17</sup>J. T. Chalker and P. D. Coddington, *J. Phys. C* **21**, 2665 (1988).

<sup>18</sup>B. Kramer, T. Ohtsuki, and S. Kettemann, *Phys. Rep.* **417**, 211 (2005).