



Universiteit
Leiden
The Netherlands

Evidence for contact delocalization in atomic scale friction

Abel, D.G.; Krylov, S.; Frenken, J.W.M.

Citation

Abel, D. G., Krylov, S., & Frenken, J. W. M. (2007). Evidence for contact delocalization in atomic scale friction. *Physical Review Letters*, 99, 166102.
doi:10.1103/PhysRevLett.99.166102

Version: Not Applicable (or Unknown)

License: [Leiden University Non-exclusive license](#)

Downloaded from: <https://hdl.handle.net/1887/61249>

Note: To cite this publication please use the final published version (if applicable).

Evidence for Contact Delocalization in Atomic Scale Friction

D. G. Abel, S. Yu. Krylov,* and J. W. M. Frenken

Kamerlingh Onnes Laboratory, Leiden University, 2300 RA Leiden, The Netherlands

(Received 1 May 2007; published 18 October 2007)

We analyze an advanced two-spring model with an ultralow effective tip mass to predict nontrivial and physically rich “fine structure” in the atomic stick-slip motion in friction force microscopy (FFM) experiments. We demonstrate that this fine structure is present in recent, puzzling experiments. This shows that the tip apex can be completely or partially delocalized, thus shedding new light on what is measured in FFM and, possibly, what can happen with the asperities that establish the contact between macroscopic sliding bodies.

DOI: [10.1103/PhysRevLett.99.166102](https://doi.org/10.1103/PhysRevLett.99.166102)

PACS numbers: 68.35.Af, 07.79.-v, 46.55.+d, 81.40.Pq

In the last two decades the friction force microscope (FFM) [1] has become an essential tool for nanotribology. In FFM experiments, an atomically sharp tip is dragged along a surface by an external spring (the cantilever), similar to atomic force microscopy, and the lateral force is recorded with nN or even pN sensitivity. The FFM tip is believed [2] to model the behavior of a single asperity, similar to one of the many asperities that make up the contact between two macroscopic sliding bodies, and thus provide direct, atomic-scale access to the origin of friction. Often, FFM experiments demonstrate a periodic stick-slip behavior of the lateral force, with the period of the substrate lattice. The FFM tip is thought to be held periodically in a substrate lattice position until the increasing external force becomes sufficient to force the tip to slip to the neighboring lattice position, etc.

FFM tips are not as rigid as they may seem at first glance; they are softer than most cantilevers [3–5]. This inherent feature has long been believed not to complicate the stick-slip physics. Traditionally, FFM is described by a single-spring (Tomlinson) model [3,6], in which an effective mass, close to that of the cantilever, is dragged along the surface by an effective spring, which accounts for the flexibility of both the cantilever and the tip. First experimental and theoretical indications for the failure of the one-spring approach have appeared only recently [7–11]. For a true understanding of the dynamics, we must explore at least a two-mass-two-spring scheme, one real mass (M) accounting for the combined cantilever + tip inertia, and the other “effective” mass (m) associated with the bending motion of the tip. This can introduce a wealth of new dynamics.

In Ref. [10] we have shown that a two-mass-two-spring system with a soft cantilever and sufficiently low surface corrugation can exhibit strongly counterintuitive behavior of being “stuck-in slipperiness”; the cantilever shows the seemingly usual atomic stick slip, while the tip-surface contact is completely delocalized due to rapid, thermally activated motion of the tip apex back and forth between the surface potential wells. An essential ingredient of this

scenario is that the effective mass m is so low that the rate of thermally activated jumps of the tip apex is high with respect to the characteristic frequency of motion of the cantilever-tip combination as a whole. This assumption was based on the estimate [10] that the bending deformation of an atomically sharp conical or pyramidal tip is associated with only a few hundred atomic layers at its apex, so that $m \sim 10^{-20}$ kg, while the typical value of M is 9 to 12 orders of magnitude higher. With such an extreme mass ratio, the low-frequency response of the cantilever, as measured in FFM, merely reflects the average of an ultrafast dynamics of the tip apex, which is actually probing the surface. Consequently, one can anticipate serious changes in the description of atomic-scale friction also in more typical cases of a hard cantilever and higher surface corrugations.

In this Letter we report a theoretical analysis of the dynamics of a two-mass-two-spring system, which provides a natural explanation of the peculiar “fine structure” of slip events recently observed in a typical system with a hard cantilever [9]. The excellent agreement between theory and experiment shows that the effective mass m is ultralow indeed and the nanocontact can be completely or partially delocalized. This sheds new light not only on what is actually measured in FFM, but also what can possibly happen with the asperities that establish the contact between two macroscopic sliding bodies.

We have developed a hybrid computational scheme that combines a numerical Langevin description of the cantilever + tip motion with a Monte Carlo treatment of the thermally activated motion of the tip’s apex. We find a surprisingly wide variety of dynamic behavior, depending sensitively on the masses, spring constants, and the surface corrugation. The rapid transition dynamics of m is not washed out in the slow response of M , but leads to the existence of several different observable regimes, including situations with a delocalized tip-surface contact. The variety of regimes will be discussed in detail elsewhere. Here we concentrate on a particular but very important issue which is most closely related with the origin of

dissipation and allows critical comparison with experiment. Our calculations show that the slipping of the cantilever—the processes when energy stored in the system is rapidly dissipating—can proceed in several different ways, depending sensitively on the surface corrugation. Besides the “fast” slipping, there are slip events that take more time and have nontrivial “fine structure.” These unusual slips directly reflect delocalization of the tip-surface contact. Our results find remarkably good confirmation in the recent observations [9], a high-resolution experiment in which durations of slip events have been resolved for the first time. This provides a straightforward explanation for the unique experimental work, the authors of which have ascribed the unusual slip events to a possible but highly improbable configuration of simultaneous contact via several “nanotips”, positioned commensurate with the substrate lattice.

For a one-dimensional geometry, the total potential energy of the system can be written as

$$U(X, x, t) = \frac{K}{2}(Vt - X)^2 + \frac{k}{2}(X - x)^2 + U_s(x), \quad (1)$$

with X and x the coordinates of the cantilever and the tip apex, respectively; Vt is the position of the support that moves with the scanning velocity V ; K and k denote the stiffness of the cantilever and of the tip. The tip-surface interaction is assumed to be sinusoidal, with amplitude U_0 and period a , $U_s = \frac{U_0}{2}[1 - \cos(\frac{2\pi x}{a})]$. The system is described by two coupled equations of motion, one for the cantilever + tip combination (position X and mass M) and the other for the tip apex (position x and effective mass m) moving with respect to X . If $m \ll M$, and hence there is a strong hierarchy between the characteristic frequencies of the tip apex (ν_t) and the cantilever (ν_c), $\nu_t \gg \nu_c$, the description can be simplified by averaging over the rapid thermal motion of the apex around lattice positions x_i . For each position of the cantilever X , the $x_i(X)$ correspond to the local minima in the total potential (1) as a function of x . The number of wells available to the apex is determined by the Tomlinson parameter $\gamma = \frac{2\pi^2 U_0}{ka^2}$ [10]. If $\gamma > 1$, there are two or more wells. Not only is this the origin of stick-slip motion, this also introduces the possibility of thermally activated jumps of the tip apex between the wells. Here we restrict ourselves to the simplest (transition state theory) approximation to the jump rate: $r_{ij} = \nu_t \exp(-\frac{U_{ij}}{k_B T})$, with $U_{ij}(X)$ the potential barrier between wells i and j . Following this scheme, one can describe the motion of the cantilever by solving numerically only a single Langevin-type equation,

$$M\ddot{X} = -k[X - x_i(X)] - K(X - Vt) - M\eta\dot{X} + \xi, \quad (2)$$

in combination with a Monte Carlo algorithm for transitions of the tip apex between positions x_i and x_j with rate r_{ij} . The random force ξ is normalized as $\langle \xi(t)\xi(t') \rangle = 2M\eta_n k_B T \delta(t - t')$. According to the fluctuation-

dissipation theorem for a particle interacting with a bath, $\eta_n = \eta$. In our case the cantilever is coupled to the bath very indirectly, via motion of the tip apex with respect to the cantilever and with respect to the surface (damping in the cantilever can be neglected [9]). In order to control the possible role of damping and noise, we varied both η and η_n in our calculations. The results presented below correspond to the case of slightly overdamped motion, $\eta = 5\nu_c$, while the noise has been artificially reduced (by a factor of $\sqrt{10}$) by taking $\eta_n = 0.5\nu_c$ in order to better visualize the fine structure of the slip events. We checked that in a wide range $0.1\nu_c < \eta < 10\nu_c$ the results do not change qualitatively although they contain stronger fluctuations at lower damping and higher random force amplitude.

The results in Fig. 1 have been obtained assuming $m = 1 \times 10^{-20}$ kg, as estimated in [10], and with all other parameters taken from the experiment of Ref. [9]: $a = 0.66$ nm, $K = 62$ N/m, $k = 3$ N/m, $V = 25$ nm/s, $T = 300$ K and $M = 5.5 \times 10^{-11}$ kg. Varying the surface corrugation U_0 , corresponding to changing scan lines in the experiment, we pass through different regimes: from stick slip with trivial slips at high U_0 , via several regimes with “structured” slips at lower corrugations, to near-dissipationless motion [4,5] at very low corrugation ($\gamma < 1$). Representative examples of slip events in different regimes are shown in Figs. 1(d)–1(i).

At high surface corrugation, when the probability of thermally activated jumps of the tip apex is low, each slip to the next accessible well is followed by the corresponding slip of the whole cantilever [Fig. 1(d)]. The latter takes place on a time scale of ν_c^{-1} . At somewhat lower corrugation the jump rate is larger, so that the apex exhibits several additional jumps back and forth between the wells, and so does the cantilever [Figs. 1(e) and 1(f)]. (Note that the behavior of the apex is directly accessible in the calculations but not shown here.) At lower U_0 , the cantilever cannot follow the rapid jumps of the tip apex, so it exhibits a smoothened stochastic behavior [Fig. 1(g)].

The physics behind the gradual slips [Fig. 1(h)] and the slips with an intermediate state [Fig. 1(i)] is more complex. For the parameter values used in the calculations, γ is not too far from unity, so that the tip apex experiences a double-well potential when the cantilever is close to midway between lattice sites ($X = a/2, 3a/2, \dots$), otherwise it sees only one well. The potential barrier between the two wells is considerably lower than the surface corrugation U_0 , so that the rate of thermally activated jumps can be very high. In the example of Fig. 1(i), the mean jump rate exceeds 0.5×10^9 Hz over nearly the entire X interval with two wells, thus being high above the characteristic frequency ν_c of the cantilever. The tip apex is delocalized due to rapid jumps back and forth between the two accessible wells, while the cantilever sees only the mean tip apex position. The effective tip-surface interaction can be calculated as $U_{\text{eff}}(X) = \int_0^X \bar{F}_s(X') dX'$, with the mean force exerted on the cantilever by the bending tip

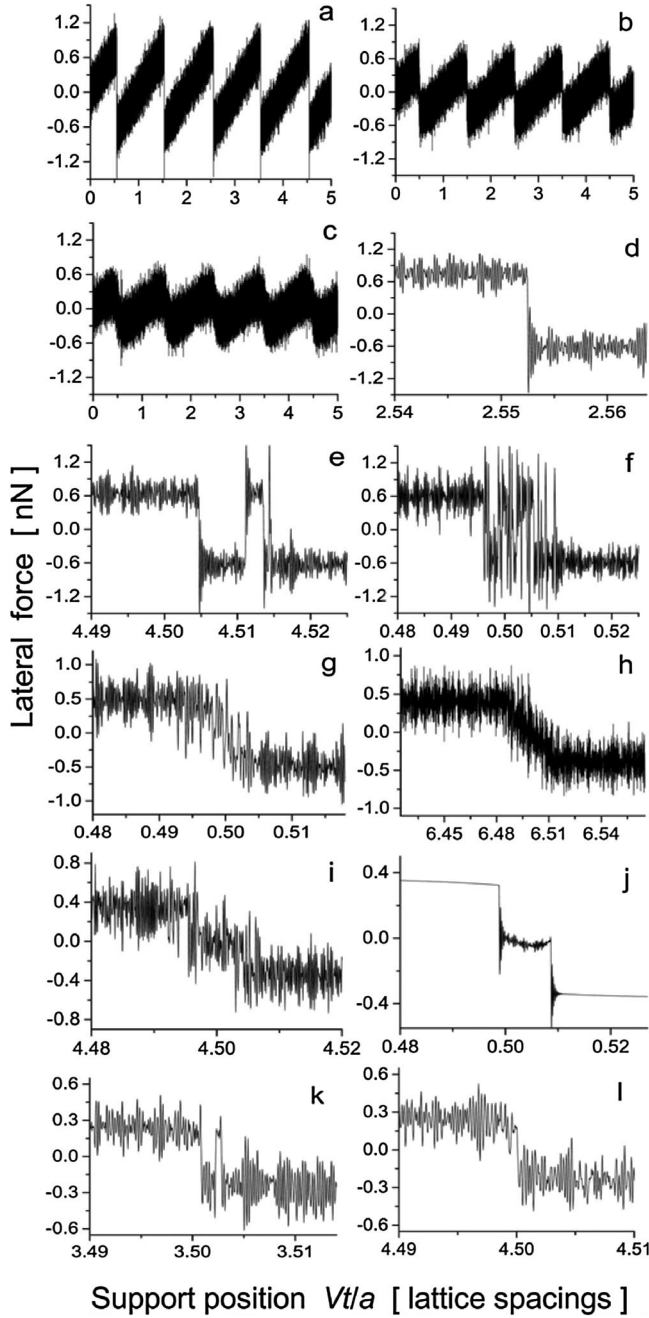


FIG. 1. Lateral force as a function of support position. Examples of atomic stick slip at high and moderate surface corrugation and continuous sliding at low corrugation: $U_0 = 1.2$, (a) 0.48 (b) and 0.3 eV (c). Representative examples of slip events (zoomed in) for different corrugations: 1.2 (d), 1.0 (e), 0.9 (f), 0.7 (g), 0.52 (h), 0.48 (i) and (j), 0.43 (k) and 0.42 eV (l). Calculations for $m = 10^{-20}$ kg and all other parameters taken from the experiment of Ref. [9]. In (j) thermal noise has been switched off ($\eta_n = 0$) to better visualize the intermediate state accompanying the contact delocalization.

$\bar{F}_s(X) = -k(X - \bar{x})$. The mean position of the apex is $\bar{x}(X) = x_1 p_1 + x_2 p_2$, with p_1 and p_2 the probabilities to find it in well 1 or 2, respectively. From the equilibrium distribution of apex positions, a good approximation for

the case $V/a \ll v_c \ll \bar{r}$ considered, one easily finds $p_1 = r_{21}/(r_{12} + r_{21})$, $p_2 = r_{12}/(r_{12} + r_{21})$. $U_{\text{eff}}(X)$ and $\bar{F}_s(X)$ are plotted in Fig. 2 for the parameters used in Figs. 1(h) and 1(i). Within the two-well interval, the mean force is seen to be essentially reduced, while the effective potential is flattened at the top and even can have a shallow minimum [dotted line in Fig. 2(a)]. The reduction of the mean surface force can be understood as a result of the rapid oscillations of the instantaneous force: sometimes it is positive, sometimes negative. The corresponding flattening of the effective potential can be viewed as a result of the competition between two trends: when the cantilever approaches the maximum of the surface corrugation, the mean potential energy of the system increases, but also its entropy increases by disordering in positions of the apex. In this way one understands that the gradual slip of the tip seen in Fig. 1(h) reflects a relatively gradual change in the mean surface force [dashed line in Fig. 2(b)]. If the change is more steplike (solid line), the cantilever exhibits slip via an intermediate state [Fig. 1(i)], which reflects a nearly zero mean surface force acting in this interval of the cantilever positions.

Interestingly, conditions under which the cantilever exhibits only a small number of jumps per lattice spacing, e.g., single slips, are found not only at high U_0 but also at very low surface corrugations, when γ is very close to

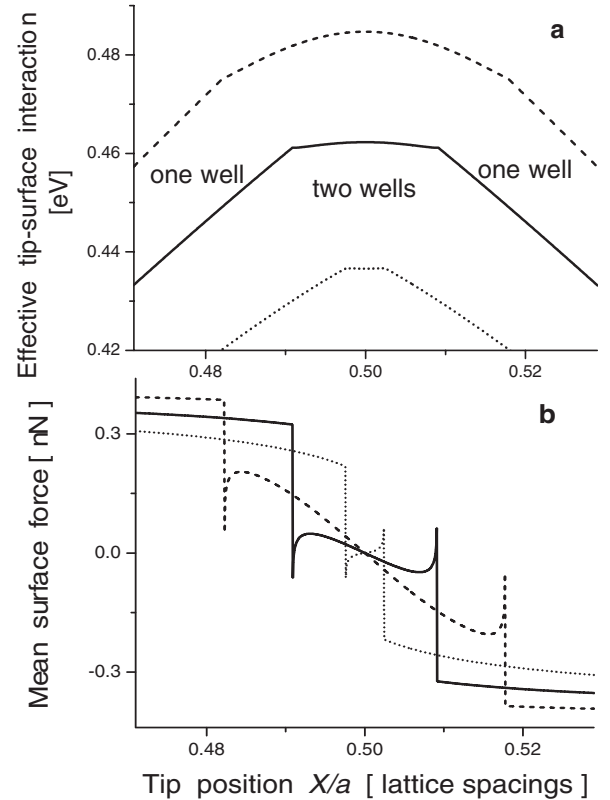


FIG. 2. Effects of contact delocalization in the effective tip-surface interaction (a) and the mean surface force (b) versus cantilever position, for $U_0 = 0.52$ (dashed lines), 0.48 (solid), and 0.44 eV (dotted). The other parameters are as in Fig. 1.

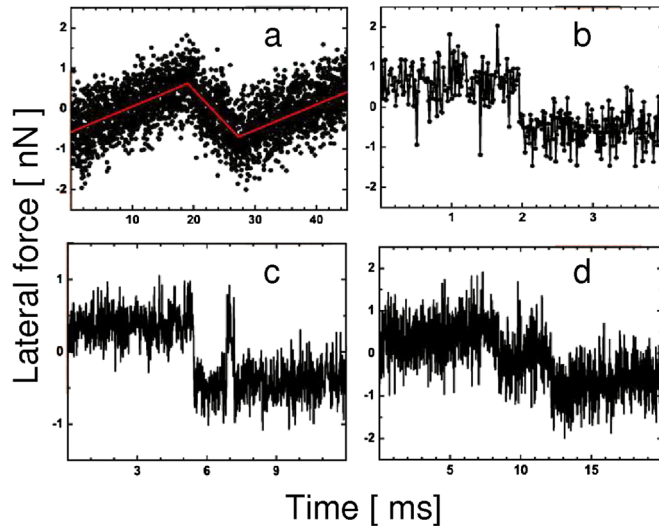


FIG. 3 (color online). Examples of experimentally observed slip events (reproduced from Ref. [9]). Compare panel (a) with Fig. 1(h), (b) with Figs. 1(d) and 1(l), (c) with Figs. 1(e) and 1(k), and (d) with Fig. 1(i).

unity [Fig. 1(k) and 1(l)]. In this case the interval of cantilever positions for which the apex sees two surface wells is so narrow that it is rapidly passed with hardly any response to the temporarily rapid jump dynamics of the apex.

Our predictions find direct confirmation in recent observations [9], reproduced in Fig. 3. Besides one-to-one reproduction of the types of fine structure in slip events, there is also remarkably good correspondence between the measured and simulated ranges of variation of the lateral force. This is in spite of the strong simplifications concerned with the reduced dimensionality and the simple sinusoidal potential assumed in our calculations.

From simulations for different values of m , we obtain evidence that the actual effective mass of the contact is very small indeed. A good criterion for this is the occurrence of slips with an intermediate state [Figs. 1(i) and 3(d)], the most specific slips, directly related with complete delocalization of the contact in certain intervals of the cantilever positions. Decreasing m from 10^{-20} kg by 3 orders of magnitude, we do not see sizable changes in the results. However, if m is increased by 2 orders of magnitude, the slips with intermediate state become less pronounced and shorter in time; after a further order-of-magnitude increase of m (still $m \ll M$) the intermediate state is not seen anymore. From this we obtain the upper estimate $m < 10^{-18}$ kg, which contrasts earlier expectations [7,9], but agrees with our recent calculations [10].

The evidence presented here for a very small effective mass and related delocalization of the tip-surface contact

brings us to several important conclusions. First, there is a variety of different regimes of friction, including the stuck-in slipperiness predicted in [10] for a system with a soft cantilever. Note that in the latter case the contact can be completely delocalized at any position of cantilever, rather than in limited intervals, as described above. Second, interpretation of the lateral force amplitude, related to the corrugation of the tip-surface interaction energy, the slip times and the thermal noise in many seemingly standard FFM measurements will have to be reconsidered. Third, in different regimes, like in cases (d)–(i) in Fig. 1, one meets essentially different scenarios of energy dissipation. As suggested by our results, the key element is the rapid motion of the tip apex, with a characteristic frequency in the GHz range [10]. Apparently, it can readily relax due to two complimentary mechanisms: damping of the intratip vibrations, accompanied by creation of phonons inside the tip, and damping of the apex motion with respect to the substrate, accompanied by creation of phonons both in the substrate and the tip. Which of these two energy sinks is more important remains unresolved yet.

Finally, the effects highlighted here for the case of an FFM tip in contact with a substrate can possibly also play a role in the much more general context of the asperities that establish the contact between two macroscopic sliding bodies. In other words, there may be much more thermally driven dynamics in macroscopic sliding due to the local compliance of the contacting surfaces than we have ever imagined.

This work was supported by the Foundation for Fundamental Research on Matter (The Netherlands).

*Permanent address: Institute of Physical Chemistry, Russian Academy of Sciences, Leninsky prospect 31, 119991 Moscow, Russia.
krylov@redline.ru

- [1] C.M. Mate *et al.*, Phys. Rev. Lett. **59**, 1942 (1987).
- [2] R.W. Carpick and M. Salmeron, Chem. Rev. **97**, 1163 (1997).
- [3] E. Gnecco *et al.*, Phys. Rev. Lett. **84**, 1172 (2000).
- [4] M. Dienwiebel *et al.*, Phys. Rev. Lett. **92**, 126101 (2004).
- [5] A. Socoliuc *et al.*, Phys. Rev. Lett. **92**, 134301 (2004).
- [6] M.H. Müser, M. Urbakh, and M.O. Robbins, Adv. Chem. Phys. **126**, 187 (2003).
- [7] P. Reimann and M. Evstigneev, Phys. Rev. Lett. **93**, 230802 (2004).
- [8] S. Yu. Krylov *et al.*, Phys. Rev. E **71**, 065101(R) (2005).
- [9] S. Maier *et al.*, Phys. Rev. B **72**, 245418 (2005).
- [10] S. Yu. Krylov *et al.*, Phys. Rev. Lett. **97**, 166103 (2006).
- [11] M. Evstigneev *et al.*, Phys. Rev. Lett. **97**, 240601 (2006).